

CHILLWATER FAN COIL

FEATURES

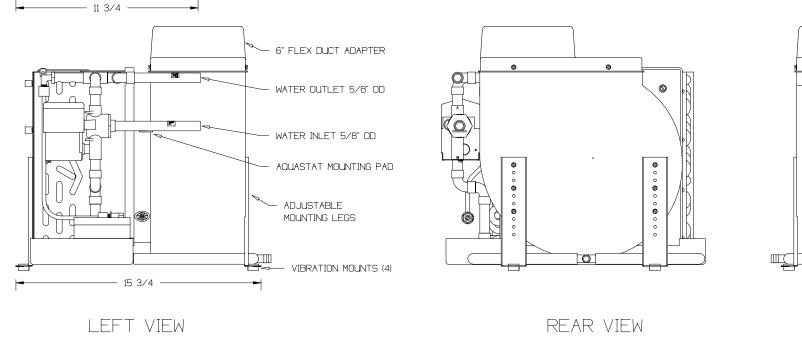
- ' High capacity squirrel cage blower is designed for quiet operation with flexible duct systems.
- Standard 6" flexible duct connector installed on the unit. This connector also adapts to Aqua-Air AT series adapter duct tees.
- ' Three way motorized water valve is pre-installed on the unit. A separate valve assembly is not necessary.
- ⁴ Dual condensate outlets on the drain pan are factory connected into a common 1/2" hose barb tee for ease of installation.
- ⁺ Vertically adjustable mounting legs with rubber vibration pads and mounting screws.
- ['] The air bleeder is mounted on the end of a 12" plastic tube for easy access during commissioning of the system.
- ' All surfaces that might have condensate form on them are covered in 1/8" thick foam insulation.
- Units available for 115/1/60, 100/1/50, 208-230/1/60 and 200-220/1/50 power inputs.
- Aqua-Air BH series blower heaters bolt directly to the discharge of the blower.

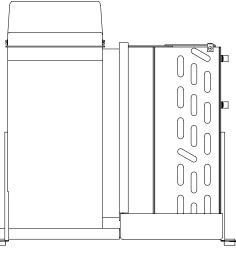
| SPECIFICATIONS | AQOCW-12 | AQOCW-16 |
|-----------------------------------|----------------------------------|----------------------------------|
| COOLING CAPACITY | 12,000 BTU/HR 3,024 KCAL/HR | 16,000 BTU/HR 4,032 KCAL/HR |
| AIR FLOW CAPACITY | 400 CFM 680 M³H | 530 CFM 900 M³H |
| WEIGHT | 32 LBS 14.5 KGS | 32 LBS 14.5 KGS |
| AMPERAGE DRAW | 2.7 @ 115-1-60 1.4 @ 230-1-60 | 4.0 @ 115-1-60 2.0 @ 230-1-60 |
| POWER CONSUMPTION | 311 W | 460 W |
| MINIMUM RETURN AIR GRILLE SIZE | 120 in² 774 cm² | 144 in² 929 cm² |
| MINIMUM SUPPLY AIR GRILLE SIZE | 60 in² 387 cm² | 72 in² 465 cm² |
| CHILLWATER INLET / OUTLET SIZE | 5/8" OD 16 mm OD | 5/8" OD 16 mm OD |
| MAXIMUM DUCT HEATER | 2 Kw | 3Kw |

ADD "C" TO THE END OF THE MODEL NUMBER FOR A 208-230/1/60 UNIT, "CK" FOR A 200-220/1/50 UNIT

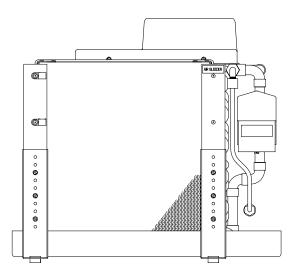
80940.WPD

AQUA-AIR MANUFACTURING, division of the James D. Nall Co., Inc. 1050 East 9th Street, Hialeah, Florida 33010 U.S.A. Ph. 305-884-8363 Fax 305-883-8549 Email sales@aquaair.com





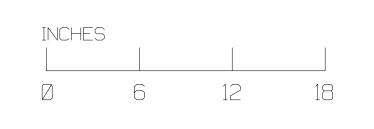
RIGHT VIEW

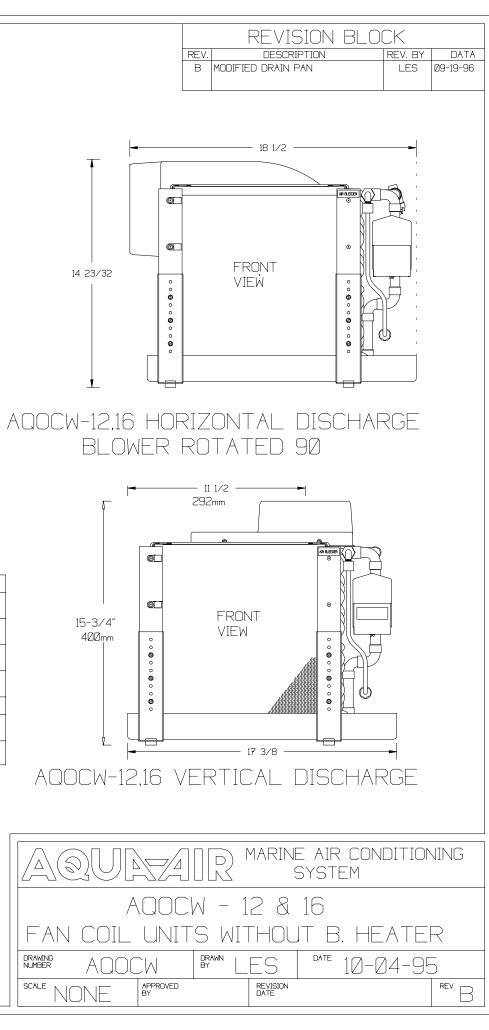


ROTATABLE AN. BLOWER James D. Nall Manue FLA CONDESATE DRAIN 1/2" OD 23ØVAC

| SPECIFICATION | | AQOCW-12 | AQOCW-16 |
|---------------|--------|----------|----------|
| | TU/HR | 12.000 | 16.000 |
| | AL/HR | 3.024 | 4032 |
| AIR CAPACITY | CFM | 400 | 533 |
| | CMH | 680 | 906 |
| WEIGHT | LBS | 32 | 32 |
| | KGS | 14.5 | 14.5 |
| AMPERAGE DRAW | 115V | 2.7 | 4.Ø |
| | 23ØV | 1.4 | 2.Ø |
| POWER CONSUMP | TION | 311 | 311 |
| MIN. RETURN | SQ.IN. | 120 | 144 |
| AIR SIZE | SQ.MM. | 774 | 929 |
| MIN. SUPPLY | SQ.IN. | 6Ø | 72 |
| AIR SIZE | SQ.MM. | 387 | 465 |







TOP VIEW

